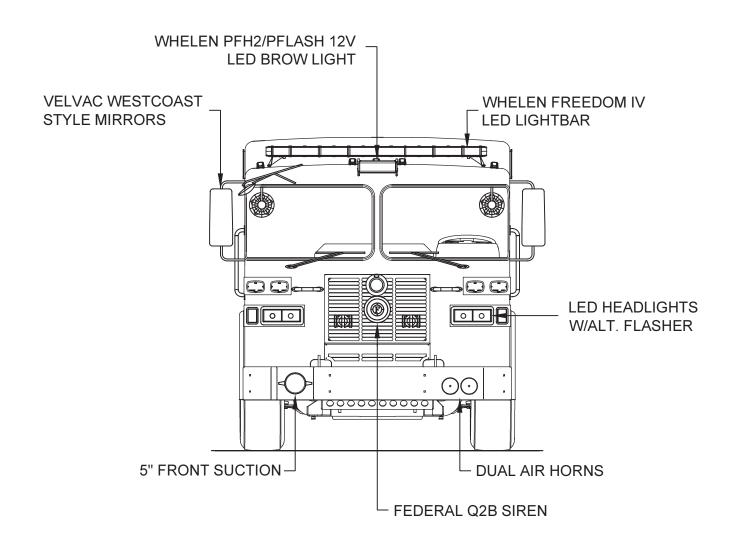
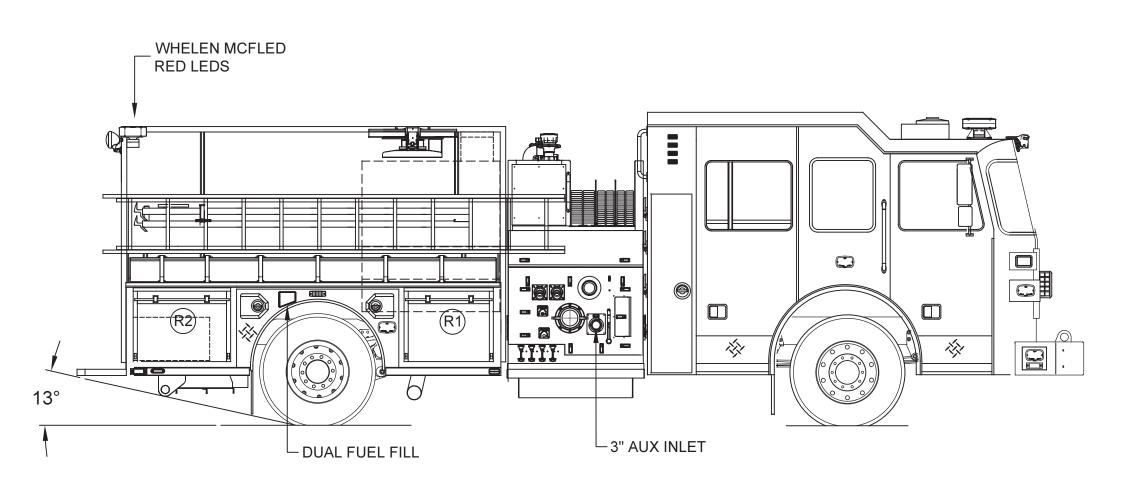


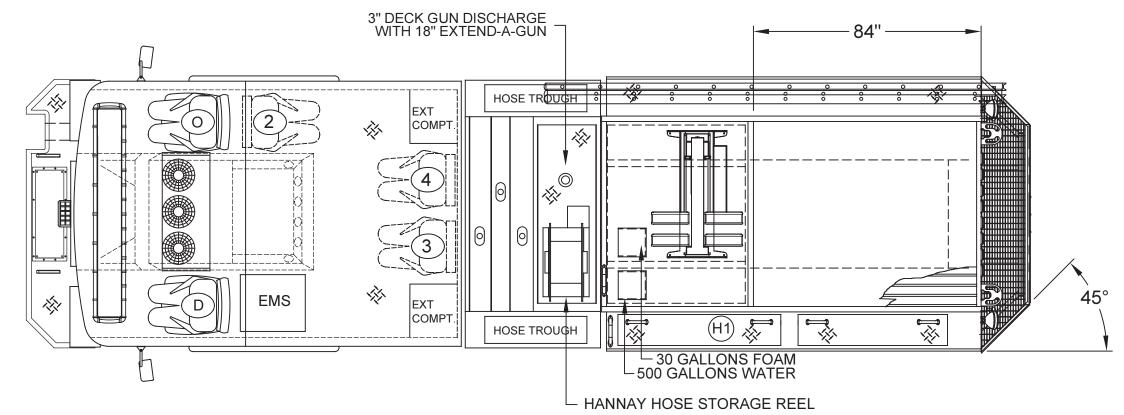
15.9 CU. FT.	

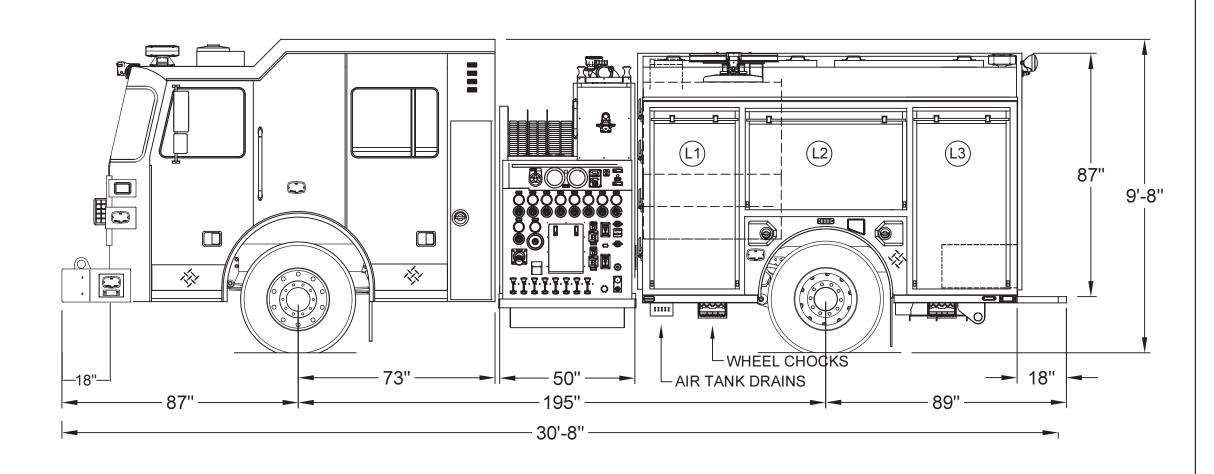
RIGHT SIDE COMPARTMENTATION				
COMPT	DOORS	OPENING DIMENSIONS	INSIDE DIMENSIONS	VOLUME
R1	ROLL-UP	30.5"w X 22.4"h	36.1"w X 31"h X 27.3"d	17.7 CU. FT.
R2	ROLL-UP	30.5"w X 22.4"h	36.1"w X 31"h X 27.3"d	17.7 CU. FT.
				!

REAR STEP COMPARTMENTS					
COMPT	DOORS	OPENING DIMENSIONS	INSIDE DIMENSIONS		VOLUME
A1	ROLL-UP	33"w X 21"h	26"h X 37"w X 28"d		10.4 CU. FT.
•				TOTAL:	146.7 CU.FT.









DIMENSIONS SHOWN ON THIS DRAWING ARE APPROXIMATE AND ARE SUBJECT TO MINOR	CUSTOMER APPROVAL	H UPDATED DRAWING TO REF	LECT COMPONENT REPORT CHANGES	MJO	09/24/19	DRAWN BY:	antante
DEVIATIONS DURING CONSTRUCTION.		G UPDATED DRAWING TO REF	LECT COMPONENT REPORT CHANGES	MJO	08/02/19	M.CLARK	SIITPHFN
IN THE EVENT OF A DISCREPANCY BETWEEN THE SUTPHEN SPECIFICATIONS AND DRAWING, THE	NAME:	F UPDATED DRAWING TO REF	LECT COMPONENT REPORT CHANGES	MJO	07/15/19	DATE: 10/19/18	DEKALB COUNTY FIRE RESCUE
SUTPHEN SPECIFICATIONS SHALL PREVAIL.	TITLE:	E UPDATED DRAWING TO REF	LECT COMPONENT REPORT CHANGES	MJO	06/17/19	MFG. FACILITY:	STONE MOUNTAIN, GA
DRAWING IS FOR REFERENCE ONLY. SOME ITEMS	DATE	REV.	DESCRIPTION	BY	DATE	DUBLIN	CUSTOM PUMPER
PROPOSED MAY NOT BE SHOWN OR NOTED. DATE:		THIS DRINT IS DROVIDED ON A DESTRICTED BASIS AND IS NOT TO BE LISED IN ANY WAY DETRIMENTAL TO THE INTEREST OF SUITBHEN CORDODATION			DWG. NO.: HS_6419_22		