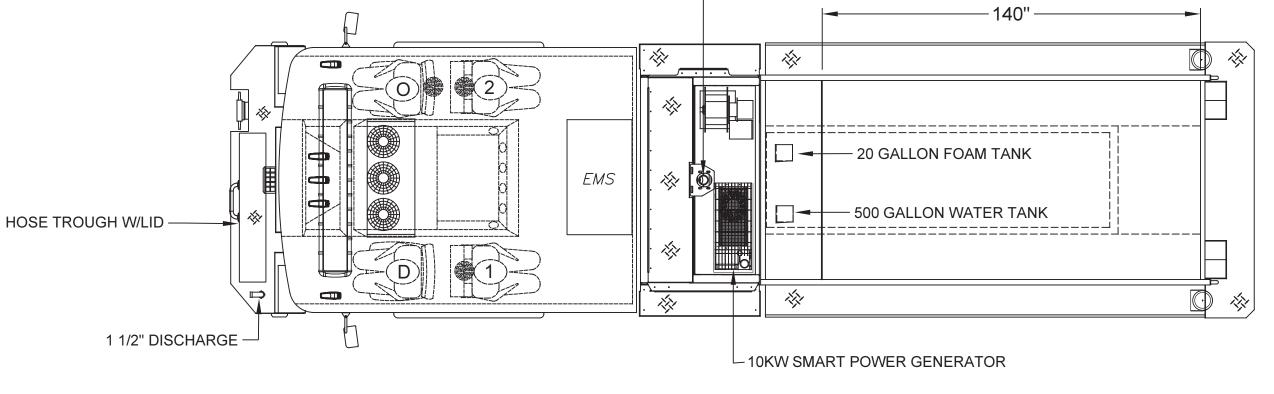


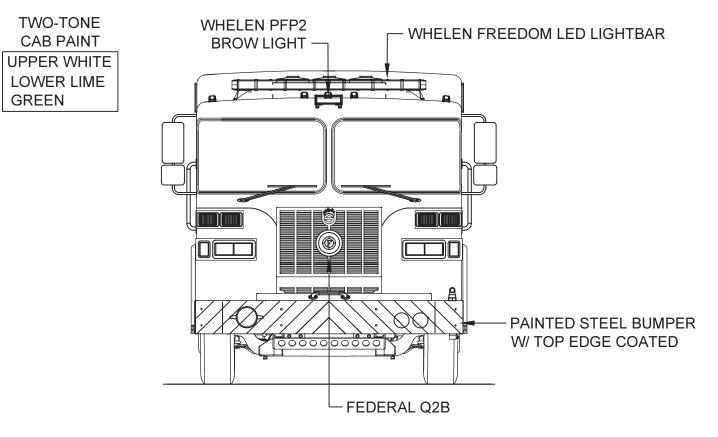
COMPT	DOORS	OPENING DIMENSIONS	INSIDE DIMENSIONS	VOLUME	
]
L1	ROLL-UP	35.5"w X 58.2"h	43.1"w X 66"h X 27.3"d	40.8 CU. FT.	(10"h X 10.5"d UPPER)
L2	ROLL-UP	55.5"w X 29.0"h	61.6"w X 36.8"h X 27.3"d	29.8 CU. FT.	(10"h X 10.5"d UPPER)
L3	ROLL-UP	48.5"w X 58.2"h	53.4"w X 66"h X 27.3"d	50.5 CU. FT.	(10"h X 10.5"d UPPER)

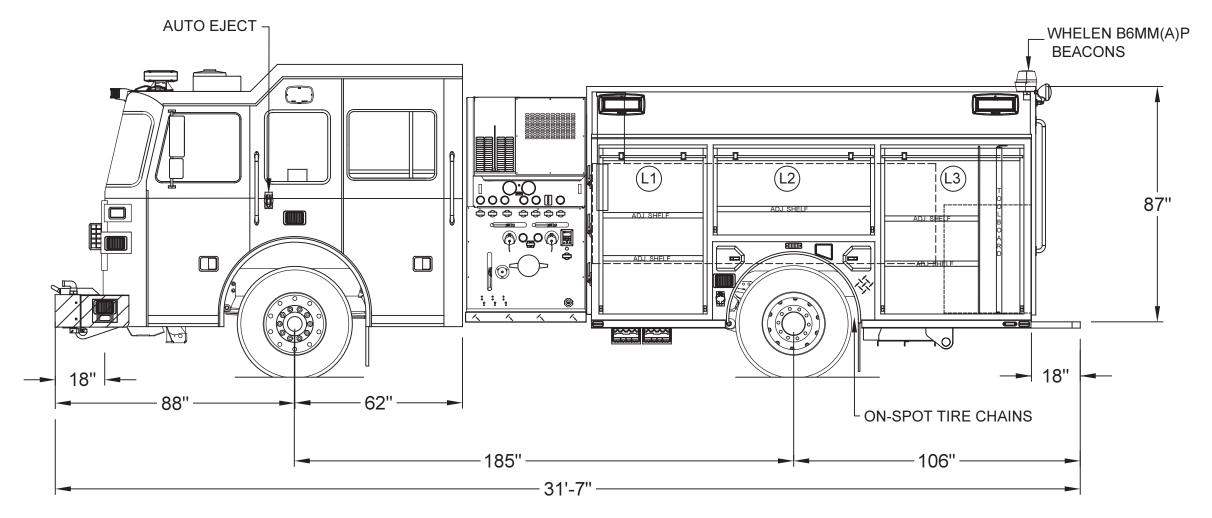
	RIGHT SIDE COMPARTMENTS						
COMPT	DOORS	OPENING DIMENSIONS	INSIDE DIMENSIONS	VOLUME			
R1	ROLL-UP	35.5"w X 58.2"h	43.1"w X 66"h X 27.3"d	31.1 CU. FT.	(33"h X 10.5"d UPPER)		
R2	ROLL-UP	55.5"w X 29.0"h	61.6"w X 36.8"h X 10.5"d	13.8 CU. FT.			
R3	ROLL-UP	48.5"w X 58.2"h	53.4"w X 66"h X 27.3"d	38.6 CU. FT.	(33"h X 10.5"d UPPER)		

REAR STEP COMPARTMENT						
COMPT	DOORS	OPENING DIMENSIONS	INSIDE DIMENSIONS	VOLUME		
A1	ROLL-UP	37.5"w X 32.8"h	40"h X 40"w X 31"d	28.7 CU. FT.		
			TOTAL	: 233.3 CU.FT.		



 \mathbb{R}_{1}





WHELEN PIONEER

LED 120V SCENE LIGHT

— DECK GUN DISCHARGE

0 0

9'-8" ±2"

DIMENSIONS SHOWN ON THIS DRAWING ARE APPROXIMATE AND ARE SUBJECT TO MINOR		CUSTOMER APPROVAL	D	UPDATE VIEW OF FRONT BUMPER / COMPONENT REPORT UPDATED	MJC	09/23/19	DRAWN BY:	residents.
DEVIATIONS DURING CONSTRUCTION.			С	UPDATE VIEW OF FRONT BUMPER / COMPONENT REPORT UPDATED	MJC	09/4/19	M.CLARK	SIITPHFN
IN THE EVENT OF A DISCREPANCY BETWEEN THE SUTPHEN SPECIFICATIONS AND DRAWING, THE	NAME: _		В	DELETE BLIND SPOT MIRROR / COMPONENT REPORT UPDATED	MJC	7/31/19	DATE: 6/11/18	BRADLEY IAP FIRE DEPARTMENT
SUTPHEN SPECIFICATIONS SHALL PREVAIL.	TITLE: _		Α	AFTER-PRE-CON	MJC	4/6/19	MFG. FACILITY:	WINDSOR LOCKS, CT
DRAWING IS FOR REFERENCE ONLY. SOME ITEMS	DATE.		REV.	DESCRIPTION	BY	DATE	DUBLIN	CUSTOM PUMPER - S2 BODY
PROPOSED MAY NOT BE SHOWN OR NOTED.	DATE:			THIS PRINT IS PROVIDED ON A RESTRICTED BASIS AND IS NOT TO BE USED IN ANY WAY DETRIMENTAL TO THE INTEREST OF SUITPHEN CO	RPORATION			DWG. NO.: HS-6416

(R3)

11°

WHELEN ION-T _ RED LEDS R2

MOUNTING PLATE

WHELEN 600 RED LEDS