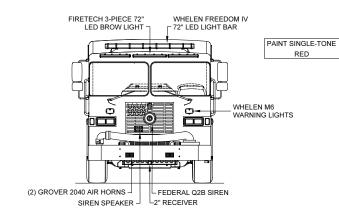
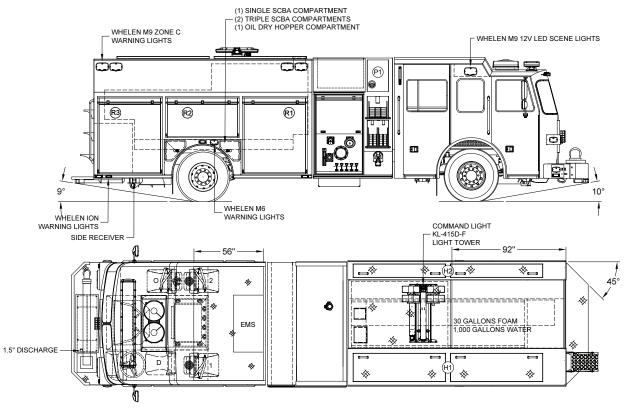


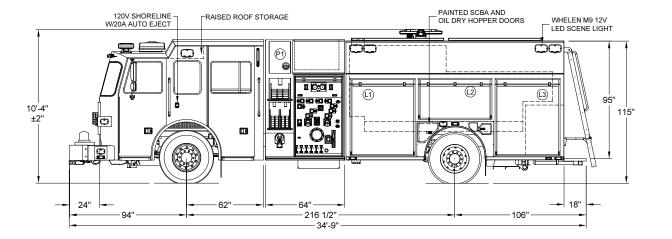
LEFT SIDE COMPARTMENTS							
COMPT	DOORS	OPENING DIMENSIONS	INSIDE DIMENSIONS	VOLUME			
L1 ROLL-UP		50.5"w X 57.4"h	56.1"w X 66"h X 27.3"d	53.1 CU. FT.			
L2	ROLL-UP	57.5"w X 28.2"h	61.6"w X 36.8"h X 27.3"d	29.8 CU. FT.			
L3	ROLL-UP	50.5"w X 57.4"h	53.4"w X 66"h X 27.3"d	50.5 CU. FT.			
H1	LIFT-UP	(2) 23.25"w X 73.25"l	174.7"w X 24.8"h X 29.2"d	73.2 CU. FT.			

RIGHT SIDE COMPARTMENTS							
COMPT DOORS		OPENING DIMENSIONS	INSIDE DIMENSIONS	VOLUME			
R1	ROLL-UP	50.5"w X 57.4"h	56.1"w X 66"h X 27.3"d	53.1 CU. FT.			
R2	ROLL-UP	57.5"w X 28.2"h	61.6"w X 36.8"h X 27.3"d	29.8 CU. FT.			
R3	ROLL-UP	50.5"w X 57.4"h	53.4"w X 66"h X 27.3"d	50.5 CU. FT.			
H2	LIFT-UP	(2) 9.25"w X 73.25"l	174.7"w X 24.8"h X 14.2"d	35.6 CU. FT.			

REAR STEP COMPARTMENT							
COMPT	DOORS	INSIDE DIMENSIONS		VOLUME			
A1	ROLL-UP	37.5"w X 32.8"h	40"w X 40"h X 31"d	28.7 CU. FT.			
				TOTAL:	404.3 CU.FT.		







DIMENSIONS SHOWN ON THIS DRAWING ARE APPROXIMATE AND ARE SUBJECT TO MINOR	CUSTOMER APPROVAL	J	**REV-J** SHOP ORDER	ML	06/30/23	DATE:	05/18/21	and the second s
DEVIATIONS DURING CONSTRUCTION.		1	**REV-I** SHOP ORDER	ML	06/23/23	DRAWN BY:	M.CLARK	SUITPHFN
IN THE EVENT OF A DISCREPANCY BETWEEN THE SUTPHEN SPECIFICATIONS AND DRAWING. THE	NAME:	н	**REV-H** SHOP ORDER	ML	06/08/23			WARREN TOWNSHIP FIRE DEPARTMENT
SUTPHEN SPECIFICATIONS SHALL PREVAIL.	TITLE:	G	**REV-G** SHOP ORDER	ML	05/30/23	1		SOUTH BEND, IN
DRAWING IS FOR REFERENCE ONLY. SOME ITEMS	D	REV.	DESCRIPTION	BY	DATE	MFG. FACILITY:		CUSTOM PUMPER - PA-18
PROPOSED MAY NOT BE SHOWN OR NOTED.	DATE:		THIS PRINT IS PROVIDED ON A RESTRICTED BASIS AND IS NOT TO BE USED IN ANY WAY DETRIMENTAL TO THE INTEREST OF SUTPHEN CORPORATION.			DUBLIN		DWG. NO.: HS-7135