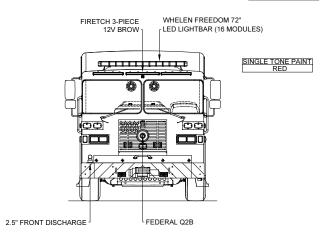
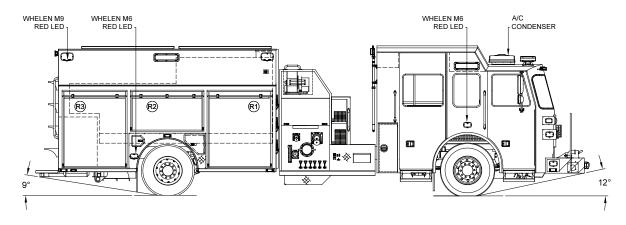


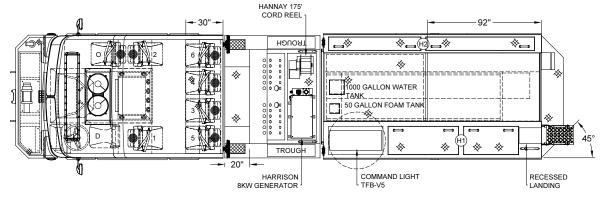
| LEFT SIDE COMPARTMENTS |         |                       |                           |              |  |  |
|------------------------|---------|-----------------------|---------------------------|--------------|--|--|
| COMPT                  | DOORS   | OPENING DIMENSIONS    | INSIDE DIMENSIONS         | VOLUME       |  |  |
|                        |         |                       |                           |              |  |  |
| L1                     | ROLL-UP | 50.5"w X 55.4"h       | 56.1"w X 66"h X 27.3"d    | 53.1 CU. FT. |  |  |
| L2                     | ROLL-UP | 57.5"w X 26.2"h       | 61.6"w X 36.8"h X 27.3"d  | 29.8 CU. FT. |  |  |
| L3                     | ROLL-UP | 50.5"w X 55.4"h       | 53.4"w X 66"h X 27.3"d    | 50.5 CU. FT. |  |  |
| H1                     | LIFT-UP | (2) 23.25"w X 73.25"l | 124.7"w X 27.8"h X 29.2"d | 52.3 CU. FT. |  |  |

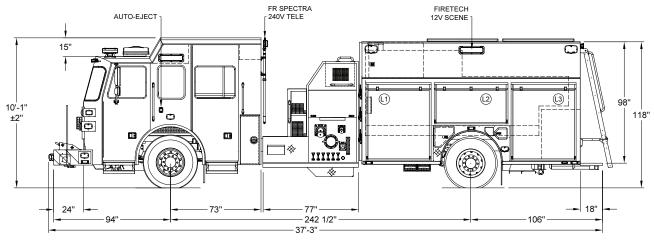
| RIGHT SIDE COMPARTMENTS |                              |                    |                           |              |  |  |
|-------------------------|------------------------------|--------------------|---------------------------|--------------|--|--|
| COMPT                   | DOORS                        | OPENING DIMENSIONS | INSIDE DIMENSIONS         | VOLUME       |  |  |
|                         |                              |                    |                           |              |  |  |
| R1                      | ROLL-UP                      | 50.5"w X 55.4"h    | 56.1"w X 66"h X 27.3"d    | 53.1 CU. FT. |  |  |
| R2                      | ROLL-UP                      | 57.5"w X 26.2"h    | 61.6"w X 36.8"h X 27.3"d  | 29.8 CU. FT. |  |  |
| R3                      | ROLL-UP                      | 50.5"w X 55.4"h    | 53.4"w X 66"h X 27.3"d    | 50.5 CU. FT. |  |  |
| H2                      | LIFT-UP (2) 9.25"w X 73.25"l |                    | 174.7"w X 27.8"h X 14.2"d | 35.6 CU. FT. |  |  |

| REAR STEP COMPARTMENT |         |                   |                   |        |              |  |  |
|-----------------------|---------|-------------------|-------------------|--------|--------------|--|--|
| COMPT                 | DOORS   | INSIDE DIMENSIONS | INSIDE DIMENSIONS |        |              |  |  |
| A1                    | ROLL-UP | 37.5"w X 30.8"h   | 28.7 CU. FT.      |        |              |  |  |
|                       |         |                   |                   | TOTAL: | 383.4 CU.FT. |  |  |









| DIMENSIONS SHOWN ON THIS DRAWING ARE<br>APPROXIMATE AND ARE SUBJECT TO MINOR      | CUSTOMER APPROVAL |      | FRONT BUMPER TROUGH CORRECTED ON DRAWING TO MATCH SHOP ORDER  | TF | 03/23/2022 | T.FAHOUM            | SIITPHEN              |
|---|-------------------|------|---|----|------------|---------------------|-----------------------|
| DEVIATIONS DURING CONSTRUCTION.   |                   |      | PUMP TO BE PAINTED JOB COLOR RED  | TF | 03/09/2022 |                     |                       |
| IN THE EVENT OF A DISCREPANCY BETWEEN THE SUTPHEN SPECIFICATIONS AND DRAWING. THE | NAME:             | G    | 6" SUCTION ADAPTERS CHANGED TO 6" NST X 5" STORZ  | TF | 02/25/2022 | DATE:<br>01/04/2020 | DOYLE FIRE DISTRICT   |
| SUTPHEN SPECIFICATIONS SHALL PREVAIL.   | TITLE:            | F    | PRESSURE GOVERNOR CHANGED FROM TPG TO UV-TPG  | TF | 01/25/2022 | MFG. FACILITY:      | BUFFALO, NY           |
| DRAWING IS FOR REFERENCE ONLY. SOME ITEMS   | DATE:             | REV. | DESCRIPTION   | BY | DATE       | DUBLIN              | CUSTOM PUMPER - PA-18 |
| PROPOSED MAY NOT BE SHOWN OR NOTED.   | DATE.             |      | THIS PRINT IS PROVIDED ON A RESTRICTED BASIS AND IS NOT TO BE USED IN ANY WAY DETRIMENTAL TO THE INTEREST OF SUTPHEN CORPORATION. |    |            | BOBLIN              | DWG. NO.: HS-7010     |