

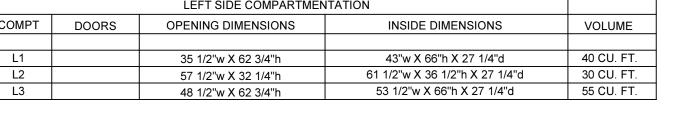
DATE

DUBLIN

DWG. NO.:

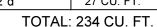
CUSTOM PUMPER

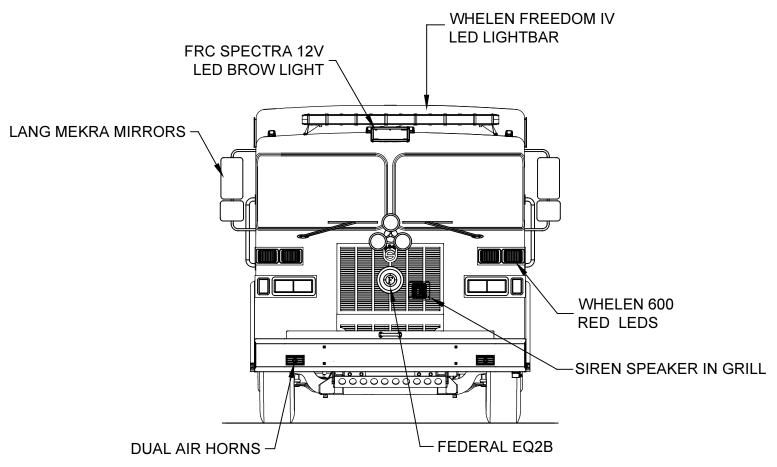
HS-6096



	RIGHT SIDE COMPARTMENTATION				
COMPT	DOORS	OPENING DIMENSIONS	INSIDE DIMENSIONS	VOLUME	
R1		35 1/2"w X 62 3/4"h	31 1/2"w X 66"h X 27 1/4"d (10 1/2"d upper)	26 CU. FT.	
R2		57 1/2"w X 32 1/4"h	61 1/2"w X 36 1/2"h X 10 1/2"d	13 CU. FT.	
R3		48 1/2"w X 62 3/4"h	53 1/2"w X 66"h X 27 1/4"d (10 1/2"d upper)	43 CU. FT.	

	REAR STEP COMPARTMENTS				
COMPT	DOORS	OPENING DIMENSIONS	INSIDE DIMENSIONS	VOLUME	
A1	ROLL-UP	37 1/2"w X 31"h	40"h X 40"w X 30 1/2"d	27 CU. FT.	





DIMENSIONS SHOWN ON THIS DRAWING ARE APPROXIMATE AND ARE SUBJECT TO MINOR	CUSTOMER APPROVAL			
DEVIATIONS DURING CONSTRUCTION.				
IN THE EVENT OF A DISCREPANCE BETWEEN THE	NAME:	В	UPDATE-COMPONENT-REPORT	MJC
SUTPHEN SPECIFICATIONS AND DRAWING, THE SUTPHEN SPECIFICATIONS SHALL PREVAIL.	TITLE:	A	AFTER-PRE-CON	MJC
DRAWING IS FOR REFERENCE ONLY. SOME ITEMS	DATE:	REV.	DESCRIPTION	BY
PROPOSED MAY NOT BE SHOWN OR NOTED.		THIS PRINT IS PROVIDED ON A RESTRICTED BASIS AND IS NOT TO BE USED IN ANY WAY DETRIMENTAL TO THE INTEREST OF SUTPHEN CORPORATION.		