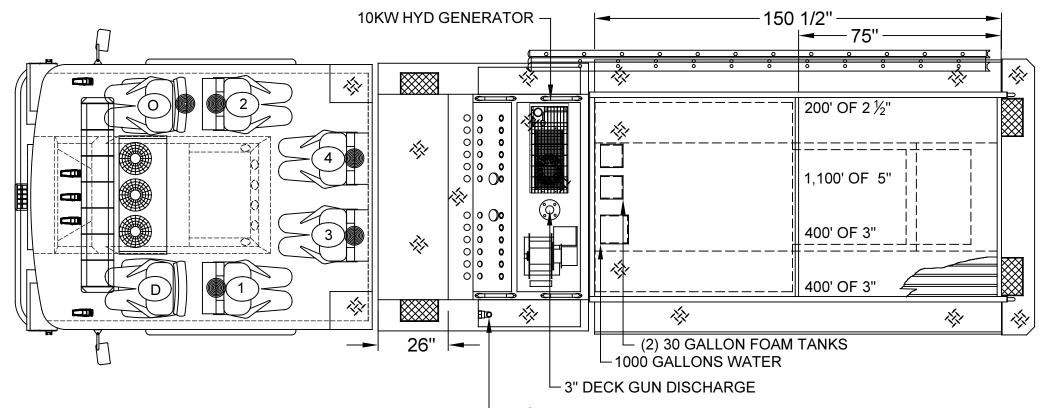


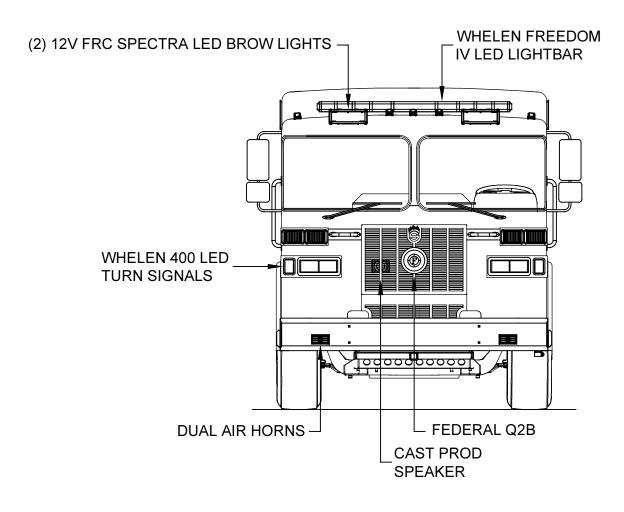
WHELEN MCFLED RED LEDS / CLEAR LENS	3" DISCHARGE — 4" DISCHARGE W/STORZ ADAPTER	-12V FRC SPECTRA SCENE LIGHT
RED LEDS / CLEAR LENS R3 R2 12°	R1	9'-11" ±2"
WHELEN 500 R3, A1, L3 RED LEDS TRANSVERSE		'

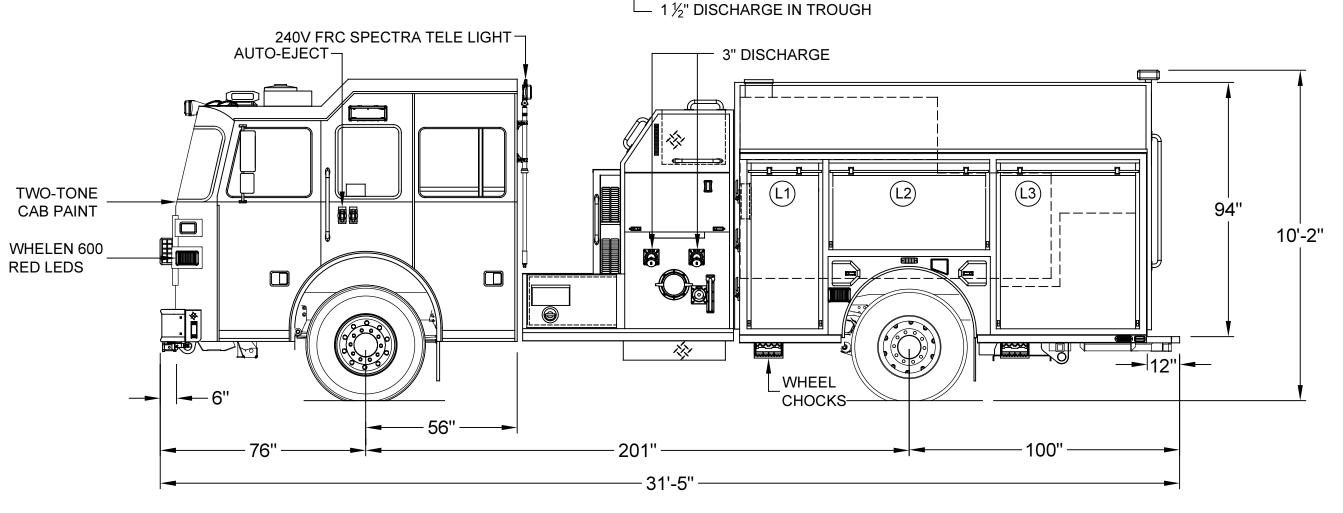
LEFT SIDE COMPARTMENTS					
COMPT DOORS OPENING DIMENSIONS INSIDE DIMENSIONS				VOLUME	
L1	ROLL-UP	25"w X 56 7/8"h	31"w X 66"h X 27 1/4"d	32 CU. FT.	
L2	ROLL-UP	57"w X 27 5/8"h	61 1/2"w X 36 3/4"h X 27 1/4"d	35 CU. FT.	
L3	ROLL-UP	50"w X 56 7/8"h	53 1/2"w X 66"h X 27 1/4"d	55 CU. FT.	

RIGHT SIDE COMPARTMENTS					
COMPT	DOORS	OPENING DIMENSIONS	INSIDE DIMENSIONS	VOLUME	
R1	ROLL-UP	25"w X 50 7/8"h	31"w X 60"h X 27 1/4"d	29 CU. FT.	
R2	ROLL-UP	57"w X 21 5/8"h	61 1/2"w X 30 3/4"h X 27 1/4"d	29 CU. FT.	
R3	ROLL-UP	50"w X 50 7/8"h	53 1/2"w X 60"h X 27 1/4"d	50 CU. FT.	

REAR STEP COMPARTMENT					
COMPT DOORS OPENING DIMENSIONS INSIDE DIMENSIONS VC				VOLUME	
A1	ROLL-UP	37 1/2"w X 38"h	46"h X 40"w X 30"d	32 CU. FT.	
			ТОТ	AL: 262 CU.FT.	







DIMENSIONS SHOWN ON THIS DRAWING ARE APPROXIMATE AND ARE SUBJECT TO MINOR DEVIATIONS DURING CONSTRUCTION.
IN THE EVENT OF A DISCREPANCY BETWEEN THE SUTPHEN SPECIFICATIONS AND DRAWING, THE SUTPHEN SPECIFICATIONS SHALL PREVAIL.
DRAWING IS FOR REFERENCE ONLY. SOME ITEMS PROPOSED MAY NOT BE SHOWN OR NOTED.

		1				1
	CUSTOMER APPROVAL					DRAWN BY:
						JMORGAN
	I NIAME.					
•	NAME:	В	CLARIFICATIONS.AND.DRAWING.CORRECTIONS	JM	03/27/18	DATE: 05/09/17
	TITLE:	Α	REV-A	JM	06/22/17	
 S		REV.	DESCRIPTION	BY	DATE	MFG. FACILITY: DUBLIN
	DATE:	THIS PRINT IS PROVIDED ON A RESTRICTED BASIS AND IS NOT TO BE USED IN ANY WAY DETRIMENTAL TO THE INTEREST OF SUTPHEN CORPORATION.				DOBLIN



HS-5996